THE EFFECTS OF INORGANIC FERTILIZER AND MINERAL LEUCITE RESIDUES ON K UPTAKE AND MAIZE YIELDS (*Zea mays* L.) IN OXISOLS

Sri Hartati^{1*}, Slamet Minardi¹, Wiwik Hartatik², and Isna Luthfa Haniati³

 ¹Soil Science Department, Faculty of Agriculture, Sebelas Maret University, Indonesia
 ²Researchers at the Research Institute for Soil, Bogor, Indonesia
 ³Undergraduate Student of Agrotechnology Department, Faculty of Agriculture, Sebelas Maret University, Indonesia
 Submitted: 2018-03-05 Accepted: 2018-12-08

ABSTRACT

The purpose of this study was to determine the effect of inorganic fertilizer and leucite mineral residues on K uptake and maize yields. This research had been conducted from October 2016 to September 2017 in the experimental field of Neglasari, Dramaga, Bogor. The soil was analyzed in the Soil Chemistry and Fertility Laboratory of Sebelas Maret University, Surakarta. The study was arranged in a completely randomized block design using 11 treatments with three replications. The result showed that the NPK 150 kg ha⁻¹ residues gave a better effect on corn yields whereas there was no significant effect of employing the standard NPK with RAE value of 123%. The study found that the residual treatment of inorganic fertilizers and leucite minerals had a significant impact on maize yields but not on K uptake.

Keyword: Potassium, Mineral Leucite, NPK Formulation, K Uptake, Maize Yields.

How to Cite: Hartati, S., Minardi, S., Hartati, W., and Haniati, I.L. (2018). The Effects of Inorganic Fertilizer and Mineral Leucite Residues on K Uptake and Maize Yields (Zea mays L.) In Oxisols. Sains Tanah Journal of Soil Science and Agroclimatology, 15(2): 115-122 (doi: 10.15608/stjssa.v15i2.18604)

Permalink/DOI: http://dx.doi.org/10.15608/stjssa.v15i2.18604

INTRODUCTION

Corn is an agricultural commodity that received special attention in Indonesia after rice (Setiawan & Basri, 2017). Data and Information System of Agriculture said that corn production in 2015 increased to 19.61 million tonnes from 19.01 million tonnes in 2014. The increase in corn production will be followed by the increasing demand of fertilizers because there is a limited capability of soil in supplying nutrients to the corn plant. This becomes a concern since fertilization is considered to be one of the important ways to provide nutrients needed by plants (Yousaf et al., 2017); leading to the increasing amount of corn yields (Prahasta, 2009). In this regard, there are macronutrients essential for the productivity of corn including N, P, and K (Nurdin et al., 2009). It should also be noted that the deficiency of potassium will lead to the low production of corn (Du et al., 2017). The

Email: srihartati59@staff.uns.ac.id

^{*} Corresponding Author :

availability of potassium in the plant is highly varied, due to its complexity and dynamics, which are strongly influenced by the interaction of roots and soil. Potassium plays significant roles in enhancing the quality of crops like improving the physical performance, disease resistance, and post-harvest performance of fruits and vegetables for human consumption (Prajapati & Modi, 2012). One of the sources of potassium is mineral leucite consisting of potassium and aluminium tectosilicate K[AlSi₂O₆] (Turner 2009). The addition of leucite mineral is able to increase potassium in the soil so the availability of potassium can be increased and optimally absorbed by the plant (Irawati et al., 2017).

The effort to increase the production of corn in Indonesia can be supported by employing the alternative raw materials of K fertilizers such as leucite minerals that have medium to high K nutrients (Manning, 2010). However, although no one disagrees of the significant role of fertilizers in promoting the increase of crop yields, it is a fact that there is still a shortage of mineral resources used as the materials of composing K potash fertilizer, which is usually fulfilled through importing from the other countries.

MATERIALS AND METHOD

This research had been conducted from October 2016 until September 2017 in the experimental field of Neglasari, Dramaga, Bogor. The soil analysis was carried out in the Soil Chemistry and Fertility Laboratory of Sebelas Maret University, Surakarta. The soil used in this experiment was Oxisols, containing 41% sand, 26% silt, and 33% clay. The fields have a very acidic pH (4.49) caused by high base leaching and relatively medium Al-KCl (1.94 me 100g⁻¹). K₂O extracted by HCl 25% is very low (4 mg 100g⁻¹). Cation exchange capacity is relatively low (16.14 me 100g⁻¹). It is closely associated with the lower availability of K (0.15 me 100g⁻¹). The study was arranged in a completely randomized block design of one factor using 11 treatments with three replications. The study was carried out for two seasons. The treatment is the residue of control. NP, NPK, FNPK 150 kg ha⁻¹ (Formulation of NPK), FNPK 300 kg ha⁻¹, FNPK 450 kg ha⁻¹, FNPK 600 kg ha⁻¹, L 500 kg ha⁻¹ (Minerals Leucite), L 1000 kg ha⁻¹, L 2000 kg ha⁻¹, L 4000 kg ha⁻¹.

The variables measured include pH (Potentiometric), total K (HCl 25%), available K (NH₄Oac pH 7), CEC (NH₄Oac pH 7), K uptake and the weight of dry seeds after planting. Analysis of variance (F test) (5%) and Duncan's multiple range test was also used to test the significance of treatments. In addition, the correlation and regression tests were also performed to determine the relationship among parameters.

In this study, Relative Agronomic Effectiveness (RAE) is used to assess the effectiveness of inorganic fertilizer and mineral leucite residues on corn yields. RAE is a comparison of treatment residues inorganic fertilizers NPK and mineral leucite against Standard. The following is the formula to calculate RAE:

RAE = <u>(yield of corn that test - control)</u> ×100% (yield of corn standard- control)

RESULTS

K Uptake

Table 1 showed that inorganic fertilizer and mineral leucite residues did not significantly affect K uptake. FNPK 150 kg ha⁻¹ produced the highest K uptake (3.993 kg ha⁻¹) while the control had the lowest K uptake (1.071 kg ha⁻¹). FNPK 150 kg ha⁻¹ and 300 kg ha⁻¹, L 1000 kg ha⁻¹ and 2000 kg ha⁻¹ showed good results. Based on the correlation test, K uptake was positively correlated with total K total, available K, and dry seed weight.

Table 1 also showed that inorganic fertilizer and mineral leucite residues did not significantly affect the total of K. It means that those two factors could not increase the total of K in the soil. Basically, Oxisols have poor total K, evidenced by the initial results of the analysis of total K that are considered to be very low (4 mg 100g⁻¹). The total K was highest in FNPK 300 kg ha⁻¹ (1.169 mg 100g⁻¹), showing that the total K in the soil remains greater than other treatments. The overall total K residue decreased from the initial soil analysis as well as in the growing season I. Inorganic fertilizers and mineral leucite residues were not significantly (p > 0.05) influenced by the availability of K. Available K highest in control (0.120 mg 100g⁻¹). Available K of NP treatment was low since there was no additional K fertilizer.

Maize Yields

Based on Figure 1, it is showed that the treatment of inorganic fertilizer and mineral leucite residues significantly affects the weight of dry seeds. FNPK 150-600 kg ha⁻¹ and mineral leucite residues increase the dry seed weight. It is showed that the result is not significantly different from standard NPK. The treatment of FNPK 150 kg ha⁻¹ residue showed that the highest dry seed weight is 3.78 ton ha⁻¹ whereas the treatment of mineral leucite 4000 kg ha⁻¹ residue showed that there is a decrease in dry seed weight.

Relative agronomic effectiveness (RAE) is presented in Table 2. The treatment of L 2,000 kg ha⁻¹ has RAE equal to 98%. It is higher than the other treatments of mineral leucite dose, but it is lower than the RAE of standard NPK. The treatment of FNPK 150-300 kg ha⁻¹ residues is effective in a technical or agronomic way, indicated by the RAE value above 100%.

Table 1. The mean of	f K uptake (F	Plant) <i>,</i> Total K	(Soil), and	Available K (Soil)
----------------------	---------------	-------------------------	-------------	--------------------

Treatment	K Uptake (kg ha ⁻¹)	Total K (mg 100g⁻¹)	Available K (mg 100g ⁻¹)	
Control	1.071	0.998	0.120	
NP	1.921	1.177	0.071	
NPK Standard	1.615	0.585	0.092	
Formula NPK 150	3.993	1.012	0.085	
Formula NPK 300	3.053	1.619	0.077	
Formula NPK 450	2.767	0.657	0.092	
Formula NPK 600	3.456	0.980	0.098	
Mineral leucite 500	2.514	1.251	0.091	
Mineral leucite 1000	2.273	0.585	0.084	
Mineral leucite 2000	3.290	0.729	0.115	
Mineral leucite 4000	1.258	1.264	0.076	

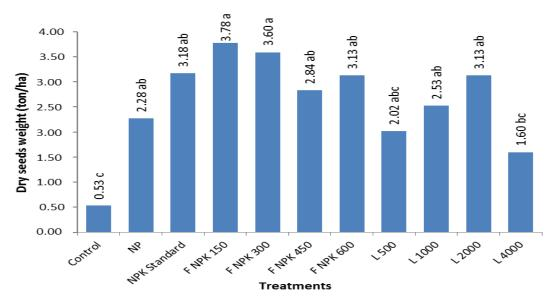


Figure 1. Effects of inorganic fertilizers and mineral leucite residues on dry seed weight.

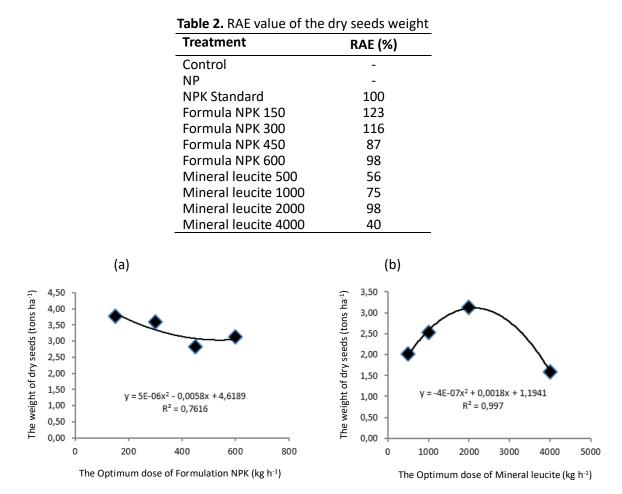


Figure 2. Regression Analysis between the dosage of FNPK (a) and mineral leucite (b) residue with dry seed weight.

The equation of regression analysis of the FNPK residue treatment is:

Y = -5E - 06x2 + 0.0058x + 4.6189

 $(R^2 = 0.7616)$

The maximum dose of FNPK residue was 580 kg ha⁻¹. The optimum dose (maximum dose 80%) FNPK residue is 464 kg ha⁻¹.

The equation of regression analysis of mineral leucite residue treatment is

Y = -4E-07x2 + 0.0018x + 1.1941 (R² = 0.997)

The maximum dose of mineral leucite residue is 2250 kg ha⁻¹ and the optimum dose is 1800 kg ha⁻¹.

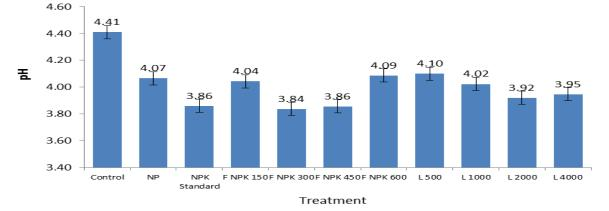
Shelled seeds are positively correlated with the K uptake (with a correlation coefficient (r) = 0.654) because the element of K is a catalyst

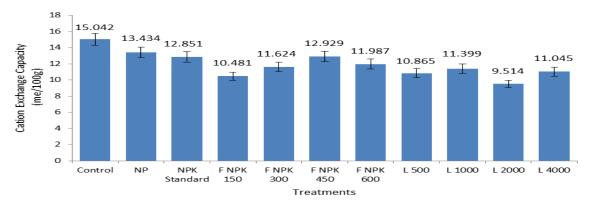
agent that has a role in the metabolic processes of plants.

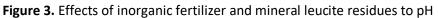
Soil reaction (pH) and CEC

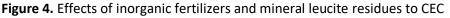
The results of analysis of variance of soil reaction (pH) showed that the inorganic fertilizer and mineral leucite residues did not significantly affect soil reaction (pH) (P> 0.05). The pH values of inorganic fertilizer and mineral leucite residues were all in the range 3.84-4.41 and did not differ statistically.

Inorganic fertilizer and mineral leucite residues were not significantly (p > 0.05) influenced by CEC. The control has a higher mean (15.042 me $100g^{-1}$) than the other treatments. It is found that the mineral leucite of 2000 kg ha⁻¹ has the lowest CEC value of 9.514 me $100g^{-1}$.









	Dry Seed Weight	K Uptake	Total K	Available K	CEC	рН
Dry Seed Weight	1	.654**	251	251	316	311
K Uptake	.654**	1	.009	.009	184	282
Total K	251	.009	1	1.000^{**}	084	.143
Available K	251	.009	1.000^{**}	1	084	.143
CEC	316	184	084	084	1	067
рН	311	282	.143	.143	067	1

 Table 3. Correlation Analysis between variable

**. Correlation is significant at the 0.01 level (2-tailed)

DISCUSSION

The treatments did not affect the K uptake in plants (Table 1), as well as the total and available K in soil. This is because K uptake significantly correlated with total and available K in the soil, in which one of them was also not affected by the treatments (Table 3). Total K highly correlated with available K with a positive correlation (r=1). This shows that the increase of total K will be followed by the increase of available K. The other reason why there is no effect of the treatments is because of the characteristic of Oxisols. Sutriadi et al. (2008) state the deficiency of K occurs very often in Oxisols.

The reason why K uptake is not affected in the treatments is also that the residue does not increase pH (Figure 3) and CEC (Figure 4). Actually, there is no need of adding the manure and organic matter to improve soil pH and CEC. This is in line with Aprile & Lorandi (2012) stating that the main determinants of cation exchange capacity are organic material and clay. The other opinion is also conveyed by Nurmegawati et al. (2015) saying that the low pH causes the loss of potassium easily through the process of leaching, leading to the deficiency of potassium. Although the K uptake is not significant, it is showed that the treatment is able to increase maize yields (Fig. 1). This is in line with Rahni (2012) stating that the increase in dry seed weight was related with the ability to absorb nutrients from the soil. Fi'liyah et al. (2016) also argue that K uptake affects the production of corn through the synthesis of proteins in the ammonium ion metabolic processes in the K uptake process. Likewise, Harieni & Minardi (2013) argued that the increase of dry weight stover crop is associated with the increase of nutrient uptake residues on treatment organic fertilizers and inorganic fertilizers.

In the first growing season, the FNPK 150 kg ha⁻¹ has the highest dry seed weight (7.28 ton ha⁻¹) and RAE (130.54%) (Hartatik et al., 2016). In the second season, the FNPK 150 residue also has the highest dry seed weight (3.78 ton ha⁻¹) and RAE (123%). It is considered to be higher than the other treatments including the NPK standard.

CONCLUSION

There was no effect of inorganic fertilizer and mineral leucite residues on the K uptake. On the other hands, the treatments increased maize yields through the dry seed weight. Then, having shown the relatively similar result with the NPK standard (with RAE 123%), it is

found that the FNPK 150 kg ha⁻¹ residue contributed a better effect on maize yields. Through looking closely at this study, it can be concluded that there are only FNPK 150 kg ha⁻¹ and 300 kg ha⁻¹ residues considered to be effective. Thus, it is recommended for farmers to mainly employ these two kinds of treatments instead of conducting the whole other treatments.

REFERENCES

- Aprile, F., & Lorandi, R. (2012). Evaluation of Cation Exchange Capacity (CEC) In Tropical Soils Using Four Different Analytical Methods. *Journal of Agricultural Science*, 4(6), 278–289. http://doi.org/10.5539/jas.v4n6p278
- Du, Q., Zhao, X., Jiang, C., Wang, X., Han, Y., Wang, J., & Yu, H. (2017). Effect of Potassium Deficiency on Root Growth and Nutrient Uptake in Maize (Zea mays L.). *Journal of Agricultural Sciences*, 8(11), 1263–1277.

http://doi.org/10.4236/as.2017.811091.

- Fi'liyah, Nurjaya, & Syekhfani. (2016). Pengaruh
 Pemberian Pupuk KCI terhadap N, P, K
 Tanah dan Serapan Tanaman pada
 Inceptisol untuk Tanaman Jagung di Situ
 Hilir, Cibungbulang, Bogor. Jurnal Tanah
 Dan Sumberdaya Lahan, 3(2), 329–337.
- Harieni, S., & Minardi, S. (2013). Pemanfaatan Residu Penggunaan Pupuk Organik dan Penambahan Pupuk Urea terhadap Hasil Jagung pada Lahan Sawah Bekas Galian C. Sains Tanah - Jurnal Sains Tanah Dan Agroklimatologi, 10(1), 37–44.
- Hartatik, W., Anda, M., Purnomo, H., Masjkur,
 M., & Setiawati, T. C. (2016). Penelitian Potensi dan Pemanfaatan Bahan Mineral sebagai Bahan Alternatif Pupuk K. Bogor (ID): Balai Penelitian Tanah.

Irawati, W., Setiawati, T. C., & Winarso, S. (2017).

The Effect of Leucite Mineral and Potassium Solubilizing Bacteria on the Potassium Availability in Soil, Potassium Uptake and Plant Growth Of Tobacco (Nicotiana Tabacum) Besuki Na-Oogst. In Proceeding of the International Conference of FoSSA: Building of Food Sovereignty Through a Sustainable Agriculture, Challenges Toward Climate Change and Global Economic Community. Jember (ID): Universitas Jember.

- Manning, D. A. (2010). Mineral Sources of Potassium for Plant Nutrition. *Journal of Agronomy Sustainable*, *30*(2), 281–294. http://doi.org/https://doi.org/10.1051/a gro/2009023
- Nurdin, N., Maspeke, P., Hahude, Z., & Zakaria, F. (2009). Pertumbuhan dan Hasil Jagung yang dipupuk N, P, dan K pada Tanah Vertisol Isimu Utara Kabupaten Gorontalo. *Jurnal Tanah Tropika*, *14*(1), 49–56.
- Nurmegawati, Yahumri, & Afrizon. (2015). Rekomendasi Pupuk Tanaman Jagung dan Kedelai di Kabupaten Kaur, Bengkulu. *Proceeding of Seminar Nasional Masyarakat Biodiv Indonesia*, 1(4), 914–917. http://doi.org/10.13057/psnmbi/m010446
- Prahasta, A. (2009). Budidaya, Usaha, Pengolahan Agribisnis Jagung. Bandung (ID): Pustaka Grafika.
- Prajapati, A., & Modi, H. A. (2012). The Importance of Potassium in Plant Growth. *Indian Journal of Plant Sciences*, *1*, 177–186.
- Rahni, N. . (2012). Efek Fitohormon PGP terhadap Pertumbuhan Tanaman Jagung (Zea mays). Jurnal Agribisnis Dan Pengembangan Wilayah, 3(2), 27–35.
- Setiawan, K., & Basri, M. (2017). An Analysis of Efficiency The Production of Commodities Corn in Belu, East Nusa Tenggara, Indonesia. Journal of Environmental Science, Toxicology and Food Technology, 11(10), 64–69.

Sutriadi, M. ., Setyorini, D., Nursyamsi, D., & Murni, A. M. (2008). Penentuan Kebutuhan Pupuk Kalium dengan Uji K-Tanah untuk Tanaman Jagung di Typic Kandiudox. *Jurnal Tanah Tropika*, *13*(3), 179–187.

> http://doi.org/https://doi.org/10.5400/jt s.2008.v13i3.179-187

Turner, I. G. (2009). Ceramics and Glasses. In Roger Narayan (Eds.), Biomedical Materials. (pp. 3-39). United State of America, USA: University of North Carolina, Chapel Hill. Reviews, http://doi.org/10.1007/978-0-387-84872-3

Yousaf, M., Li, J., Lu, J., Ren, T., Cong, R., Fahad, S., & Li, X. (2017). Effects of Fertilization on Crop Production and Nutrient-Supplying Capacity under Rice-Oilseed Rape Rotation System. *Scientific Reports*, 7, 1–9. http://doi.org/10.1038/s41598-017-01412-0